

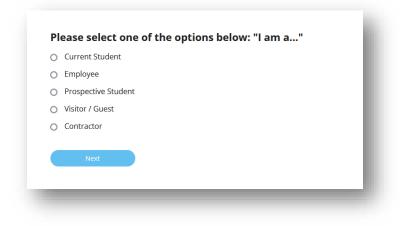
How to Submit Proof of Vaccination

Submit Here

Step 1: Enter your email to begin the submission process. Students should use (@insite.4cd.edu) and employees should use (@email.4cd.edu) email address.

Enter your email	
This field is required	
Continue	

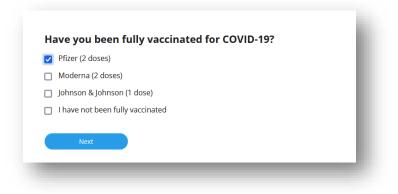
Step 2: From a list of options, please select one that pertains to you



Step 3: Enter your full name

Next			

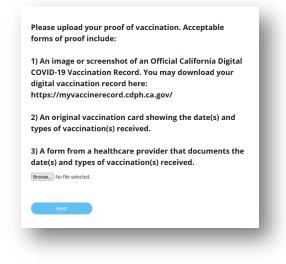
Step 4: Select which vaccine you have received or if you haven't received one.



Step 4A: If you haven't received a vaccine, then please click the submit button

Pfizer (2 d	oses)	
🔲 Moderna ((2 doses)	
Johnson &	k Johnson (1 dose)	
🔽 l have not	been fully vaccinated	
N	Do you want to submit the form?	
	You've completed all the questions.	
	Submit Cancel	

Step 5: Please obtain your proof of vaccination through one of the listed methods.



Step 6: Once you have uploaded the proof of vaccination file, click on the submit button to finish the process.

